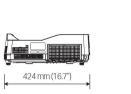
	ications				
Model name			MP-TW4001	MP-TW3001	
Display system			3	LCD	
Display	Size of effect	ve display area	0.59", aspect ratio 16 : 10		
device I	Number of pixels		1,024,000 pixels		
			(1,280 horizontal × 800 vertical)		
Lens	Zoom		Digital zo	om (1.35×)	
I	Focus		Powered		
Light source			Laser diode		
Screen size			60 ~ 100 inch (60 ~ 130 inch wh	en no interactive function is used.)	
Light output (Brightness)			4,200 lm*1 3,300 lm*1		
Contrast ratio (full white / full black)			500,000 : 1 <sup>*1</sup>		
Speaker			16 W × 1 mono		
Displayable Horizontal		Horizontal	15 ~ 106 kHz		
scanning frequency Vertical		Vertical	50 ~ 120 Hz		
Display Computer		Computer	VGA, SVGA, XGA, WXGA, SXGA, WXGA+, WXGA++, WSXGA+, UXGA, Full HD, Mac 16"		
resolution		Video		I, PAL-N, PAL(60 Hz), 480i@60, 480p@60,	
			576i@50, 576p@50, 720p@50/60, 1080i@50/60, 1080p@50/60		
Terminals	HDMIIN		HDMI connector × 2 (HDMI IN 1 supports MHL input.)		
	COMPUTER IN 1		Mini D-sub 15-pin connector × 1		
	COMPUTER IN 2 /				
	MONITOR OUT		Mini D-sub 15-pin connector × 1		
	VIDEO IN		RCA cor	nnector × 1	
	AUDIO IN		3.5 mm stereo mini connector × 2, RCA connector L/R × 1		
	AUDIO OUT		3.5 mm stereo mini connector × 1		
	CONTROL IN (RS-232C)		D-sub 9-pin connector × 1		
	LAN		RJ-45 connector × 1		
	USB-A		USB type A × 2 (PC-LESS Presentation or optional wireless adapter)		
	USB-B		USB type B × 1 (USB Display and USB mouse control)		
Network	Wired		100BaseT	X/10BaseT	
	Wireless (Option*2)		IEEE 802.	11a/b/g/n/ac	
Operating temperature				e may be reduced automatically over 35 °C.)	
Operating	humidity		Number of the second	non-condensing)	
Power red	uirements		AC 100 - 120 V (50 / 60 Hz), 3.9 A	AC 100 - 120 V (50 / 60 Hz), 3.0 A	
			AC 220 - 240 V (50 / 60 Hz), 2.0 A	AC 220 - 240 V (50 / 60 Hz), 1.6 A	
Power cor	nsumption		AC 100 - 120 V: 380 W	AC 100 - 120 V : 300 W	
			AC 220 - 240 V : 380 W	AC 220 - 240 V : 300 W	
Standby n	node power	consumption	Less th	an 0.5 W <sup>*4</sup>	
Standard	outside dim	ensions	512 mm × 155 mm × 424 mm (20.1" × 6.1" × 16.7") (Including protrusions)		
$(W \times H \times D)$			506 mm × 139 mm × 424 mm (19.9" × 5.5" × 16.7") (Excluding protrusions)		
Weight			Approx. 7.8 kg (17.2 lbs.)	Approx. 7.6 kg (16.8 lbs.)	
Accessories			Remote control with two AA batteries, Po	ower cord, Computer cable, Adapter cover,	
			User's manual, Security label, USB cable, Interactive pen(x2), AAA battery(x4),		
			Pen tip(x4), Application DVD, Hook metal, Screw, Cable tie, HDMI cable holder, Ferrite core		
Optional	Air filter		UX4:		
parts	Mounting accessories		HAS-WM06 (Wall mount, supported image size : 70~110 inch)		
			HAS-9110 (Bracket for fixing mount)		
			HAS-304H (Long adapter for fixing mount)		
	USB wireless adapter		USB-WL-5G*5		
	Interactive pen		I-PEN4		

#### Dimensions

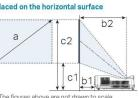
[Side view]

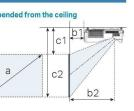
[Top view]



\*The figures are not drawn to scal

# **Projection Distance**

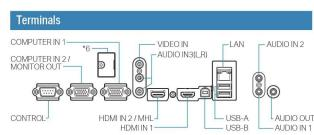




00

000: 506 mm (19.9")

(1,280 x 800) (±8%) Screen size(diagonal) Projection distance Screen height а type (inch) inch inch 60 1.5 0.079 3.1 0.413 16.3 0.237 9.3 1.044 41.1 70 1.8 0.149 5.9 0.483 19.0 0.261 10.3 1.203 47.4 2.0 0.219 8.6 0.553 21.8 0.285 11.2 1.362 53.6 80 90 2.3 0.289 11.4 0.623 24.5 0.309 12.2 1.521 59.9 2.5 0.359 14.1 0.693 27.3 0.334 13.1 1.680 66.1 100 110 2.8 0.428 16.9 0.763 30.0 0.358 14.1 1.839 72.4 3.0 0.498 19.6 0.833 32.8 0.382 15.0 1.997 78.6 120 130 3.3 0.568 22.4 0.903 35.5 0.406 16.0 2.156 84.9 NOTE The Interactive function does not operate normally when a projected image is over 100 type linches



\*6 Terminal for the optional finger touch unit (inside the cover)

Compliance with EU Directive RoHS<sup>\*1</sup>

Power saving mode engaged during standby

Long Life mode No use of mercury lamp

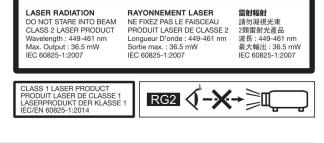
RoHS is the acronym of "Directive 2011/65/EU of the European Parliament and of the Council of 8 June 2011 on the restriction of the use of certain hazardous substances in electrical and electronic equipment.

\*1: When PICTURE MODE is set to DYNAMIC and LIGHT OUTPUT is set to NORMAL 100 % \*2: Optional wireless adapter is the function of North and the form of the form of the form of the form of the function of MONITOR OUT, AUDIO OUT, speaker sound, network communication, RS-232C control except POWER ON command, etc. in standby. \*5: The availability of the USB-WL-5G varies depending on the country and the region

FT-01B

#### Design and specifications are subject to change without notice.

 The projected images and comparison photos in this catalog are simulations. • LCD panels, polarizers and other optical components
and cooling fans may need replacement after prolonged usage. For more details, please consult a sales representative. • Do not use in places where there is a lot of water, dampness, steam, dust, soot or tobacco smoke. This may result in fire or malfunction. • Optical components (light source, LCD panel, polarizing plate, PBS [polarizer beam splitter]) have limited service lives. They must be repaired or replaced if they are used for a long period of time. During use and immediately after use, do not touch anywhere near the vents as these parts are extremely hot. • Optical components other than the light source: If the projector is used for six hours or more per day, they may need to be replaced in less than a year. • LCD panel: If the projector is used continuously for six hours or more, its replacement cycle may be shortened. • Each product may have differences of color, brightness and focus due to manufacture variation. • Crestron® and Crestron RoomView® are registered trademarks of Crestron Electronics, Inc. in the United States and other countries. • DICOM is the registered trademark of the National Electrical Manufacturers Association for its standards publications relating to digital communications of medical information. • MHL, the MHL logo, and Mobile High-Definition Link are trademarks or registered trademarks of MHL, LLC in the United States and other countries. • HDMI, the HDMI Logo, and High-Definition Multimedia Interface are trademarks or registered trademarks of HDMI Licensing Administrator, Inc. in the United tes and other countries. • All other trademarks are the properties of their respective owners.



Maxell, Ltd. 5030 Totsuka-cho, Totsuka-ku Yokohama, 244-0003, Japan http://proj.maxell.co.jp/en/

#### 🙆 香港日立有限公司

maxell

Finger touch unit

澳門維修服務部 澳門慕拉士大馬路富大工業大廈4字樓F座 電話: (853) 2871 9614 日立查詢熱線:2770 0377 www.hitachi-hk.com.hk

# **Ultra Short Throw Laser Projector**





即SCAN 瀏覽 日立網頁







-



**MP-TW4001 MP-TW3001**  HEXELL

# An interactive function with enhanced operability and functionality



Finger Touch (Option)

The T Series projector incorporates the

optional finger touch unit that enables the

projector to detect finger touch activity

on the screen area. It allows users to

annotate and interact with the material

presented. Instead of simply showing static images, students and teachers can

interact with on screen material for

hands-on interactivity that brings learning

\* When using the finger touch unit at bright environment, auto

there is sunlight or light from an incandescent light source.

\* Please use the finger touch unit on a flat screen. \* The finger touch unit may not be used in locations where

\*Projected images are simulations

# Advanced Writing/Drawing Capabilities

#### PC less Drawing

# **Multiple Interactive Pens**

T Series projector comes with a built-in drawing function allowing you to directly draw and write on the projected screen without a PC.

#### **Convenient Painter Tool**

Equipped with the Pen, Eraser, Undo, Redo functions. You can also change the pen color and thickness. With the easy-to-use Painter tool bar, you can teach classes smoothly.

# 🚄 ~ 🧠 👘 🐼 🎯 🚰 📰 👧 🛛

#### Save and Open Drawn Screens

You can save the image drawn on the projector screen. This enables you to easily manage what you've taught in the past.

With up to 6 interactive pens pupils can do more than just watch - they can interact with the onscreen content. Let them enjoy providing answers, showing their understanding and becoming involved in lessons as never before.



# **Interactive Software**

This product includes a drawing application that offers more sophisticated drawing functions.

### **Neatly Convert Letters or Figures**

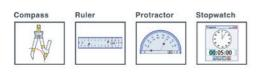
You can automatically convert freehand shapes into geometric objects and handwriting into text on the projected image. These

operations are easily accomplished with the interactive pen.



## Select a Variety of Useful Tools

The interactive pen lets you operate a compass, ruler, protractor, stopwatch and other useful tools on the projected image, making lessons even easier to understand.



# System requirements for drawing application

to life.

Windows<sup>®</sup>

• CPU: Intel® Core™ Duo (1.8GHz or faster) • HDD: 2 GB free space • Memory: 2 GB or more · Display: 32 bit · OS: Windows® 7 (32/64bit), Windows® 8.1 (32/64bit), Windows® 10 (32/64bit) (The drawing application has been verified with the latest service pack at the time of release. The drawing application does not support Windows® Tablet PC Edition and Server Edition.) • Network: Internet-connected environment • Application: Internet Explorer® 11, Microsoft® Word 2013/2016, Microsoft® Excel® 2013/2016, Microsoft® PowerPoint® 2013/2016, Adobe® Reader® X/XI, Adobe® Acrobat® Reader® DC, Adobe® Flash® Player 18 • Others: DVD-ROM drive, Video cards supporting hardware overlay feature (for using the movie features) [When using the Webcam function] DV (digital video devices, DV camera, D-VHS etc.), Capture Devices which support DirectShow with WDM drivers [For hosting a remote conference] • CPU: Intel® Core™ i3 or greater • HDD: 2 GB or more free space · Memory: 2 GB or more · Others: TCP/IP Network of 54 Mbps or areater

calibration may not be used.

#### Macintosh

• CPU: Intel® Core™ Duo (1.8GHz or faster) • HDD: 2 GB free space • Memory: 2 GB or more Display: High Color (16 bit) or more • OS: Mac OS X 10.10/10.11/10.12/10.13 • Network: Internet-connected environment · Application: Apple QuickTime 7.6 or later, Adobe® Flash® Player 18 • Others: DVD-ROM drive [For hosting a remote conference] • CPU: Intel® Core™ i3 or greater · HDD: 2 GB or more free space · Memory: 2 GB or more · Others: TCP/IP Network of 54 Mbps or greater

### LINE UP **MP-TW4001 Series** WXGA 4,200 lm LASER Light Source 3LCD \* Local availability may be limited

# **High Reliability and Stability**

# Long Life 20,000 hour Laser Light Source

Maxell's laser light source projectors have 20,000 hours\*1 of light source life. Use for 40,000 hours\*1 can be achieved in LONG LIFE 2 mode. Also, users may select their desired operation mode. Furthermore, in addition to the light source, the phosphor wheel is also dust resistant, suppressing brightness level reduction by preventing dust from coming into contact with the optical parts. Users can enjoy using the projector for long periods of time while maintaining its brightness.

\*1 For laser light source. The value is an estimate and may vary depending on the use environment or use condition.

LIGHT OUTPUT	Bright	ness*2	Light	Noise*4
LIGHT COTPOT	MP-TW4001 MP-TW3001		source life*3	NOISe
NORMAL	4,200 lm	3,300 lm	20,000 hours	
LONG LIFE 1	3,150 lm	2,470 lm	30,000 hours	34 dB
LONG LIFE 2	2,100 lm	1,650 lm	40,000 hours	
WHISPER	2,100 lm	1,650 lm	20,000 hours	28 dB

\*2 These are reference values and may vary depending on products. \*3 The values are an estimate and may vary depending on the usage environment or use condition. \*4 Reference values when used in an ambient temperature of 23 °C. The noise level varies by the projector model, installation environment, and use condition.

# Installability

### **Reduced Glare and Shadows**

These projectors feature Ultra Short Throw, for projecting a 2.0 m (80 inch) image from only 55 cm (21.8 inches) onto a wall or screen. The Ultra Short Throw greatly reduces glare from the projector's light source, making it easier for a teacher or presenter to see the audience. The audience also has a clearer view because the shadows of the teacher's or presenter's hands and body are minimized. The result is a better classroom or meeting room experience for everyone.

# **Convenient Functions**

## **Easy Schedule Setting**

You can schedule routine and special projector events, including power on, power

off, input selection and other settings.

\* This function requires a coin battery for the internal clock or connecting to an SNTP server on network. \* When STANDBY MODE is set to NETWORK (WOL) or SAVING. this function (ex. POWER ON) at standby mode will not be operated.

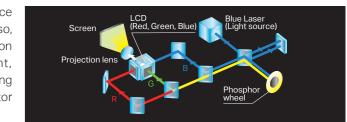
-38	EVEN	<b>FSCHEDULE</b>	
28	MOND	-	
28	08:00	POWER	ON
		INPUTSOURCE	COMPL
-	12:30	INPUTSOURCE	HDMI 1
28	17:00	POWER	OFF

**Other Functions** Monitoring Moderator Control Mode PIN lock Key lock

\*5 This projector is not a medical device and is not compliant to the DICOM standard, and neither the projector nor this function should be used for medical diagnosis.







#### **Brightness Deterioration Comparison between Light Output Modes**

